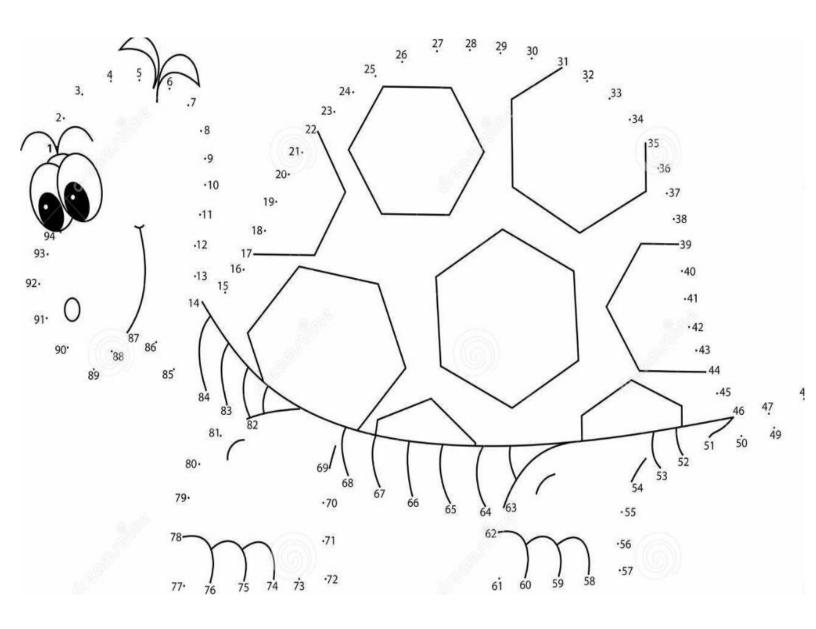


SUBJECT - MATHS.CLASS - KG.TOPIC - HOLIDAYS ASSIGNMENT


- 1. Learn counting 1 to 100 and write it in the notebook(3 times):
- 2. Write number name 1 to 10 in the notebook(3 times)
- 3. Join the dots starting from 1 and complete the picture. Color it and paste it in the notebook.
- 4. Print the picture and do as directed. Paste it in the drawing



book after completing.

٠

Paste buttons in the arms of octopus




5(a). Cut the picture pieces given below and paste it in the

Picture Puzzle

Cut out the mixed up picture pieces below and arrange them to look like the correct picture.





Keynote for parent: Help your child to cut the pictures with child friendly scissors and complete the picture. Paste it in the scrap file.

drawing book to complete it.

5(b). Cut the picture pieces given below and paste it in the



Cut out the mixed up picture pieces below and arrange them to look like the correct picture.



drawing book to complete it.



Keynote for parent: Help your child to cut the pictures with child friendly scissors and complete the picture. Paste it in the scrap file.

